# A Trusted Path to Outstanding Outcomes



Deep skin resurfacing Courtesy of Suzanne L. Kilmer, MD





Scar revision
Courtesy of Jill S. Waibel, MD





"I feel that I can safely treat my patients more aggressively with the UltraPulse, something I would not attempt with other CO<sub>2</sub> laser systems"

Dr. Girish Munavalli, Dermatologist

#### Periorbital skin resurfacing

Courtesy of J. Kevin Duplechain, MD





Scar revision

Courtesy of Jill S. Waibel, MD





Before After

"With UltraPulse's SCAAR FX, I am able to treat deep skin conditions, like hypertrophic scars, with the results of enhanced skin condition and improved quality of life for patients. SCAAR FX has the unique combination of short pulse durations and high energy which enables deep, precise and effective treatment."

Dr. Matteo Tretti Clementoni, Plastic Surgeon

#### Specifications

Indication	UltraPulse®		
PLATFORM	UltraPulse <sup>®</sup> DeepFX™, ActiveFX™, TotalFX™		
Technical Specifications			
Wavelength	10,600 nm		
Laser Type	UltraPulse <sup>®</sup> and CW		
Power to Tissue	60 W		
Peak Power	240 W		
Spot Size	min. 0.12 mm / max. 2.0 mm TrueSpot™		
Scan Size	Up to 15 x 15 mm		
Density per Scan	fractional: 1-82%, full ablative: >100%		
Full Resurfacing Capabilities	yes		
Fractional Capabilities	yes		
Incisional Capabilities	yes		
Excisional Capabilities	yes		
Aiming Beam	5 mW red diode laser, 635 nm, adjustable intensity		
Beam Delivery	Articulated arm w/240 cm (94.5 in) reach, 360° rotation		
Memory Setting	3		
Cooling	Self-contained, closed cycle		
Warranty and Coverage	1 Year standard		
Recommended Passes/Treatment	1		
Platform Specifications			
Electrical	100-240 VAC, 20 A max., 50/60 Hz		
Weight	128 kg (280 lbs)		
Dimensions (WxDxH)	34 cm x 51 cm x 144-195 cm (13.6 x 20 x 57-77 in)		

© 2017 All Rights Reserved. The Lumenis Group of Companies. Lumenis, its logo, UltraPulse, AcuPulse, ActiveFX, DeepFX, TotalFX and SCAAR FX are trademarks or registered trademarks of the Lumenis Group of Companies. Specifications are subject to change without notice. Lumenis is ISO 13485:2003 certified. UltraPulse is CE approved. | UltraPulse is FDA cleared. PB-1124760 Rev D.



Lumenis Ltd.
Yokneam Industrial Park
6 Hakidma Street P.O.B. 240
Yokneam 2069204, Israel
Tel: +972-4-959-9000

E lee Lumenis (Germany) GmbH Heinrich-Hertz-Str 3 D-63303 Dreieich-Dreieichenhain GERMANY

Tel: +49 (0) 6103 8335 0

**EMEA**Dreieich Dreieichenhain,

Germany T +49 6103 8335 0 F +49 6103 8335 300

Roma, Italy T +39 06 90 75 230 F +39 06 90 75 269

Hertfordshire, UK T +44 20 8736 4110 F +44 20 8736 4119 JAPAN

Tokyo, Japan T +81 3 6743 8300 F +81 3 6743 8301

AMERICAS

San Jose, CA, USA T +1 408 764 3000 +1 877 586 3647 F +1 408 764 3999 ASIA PACIFIC

Beijing, China T + 86 10 5737 6677 F +86 10 5737 6767 Gurgaon, India T + 91 124 422 07 95

Kowloon, Hong Kong T + 852 217 428 00 F + 852 272 251 51





## UltraPulse®

The most powerful CO<sub>2</sub> laser in aesthetic medicine





### **UltraPulse®**

## The most powerful CO<sub>2</sub> laser in aesthetic medicine



UltraPulse® can penetrate deeper than any aesthetic CO<sub>2</sub> laser. Combined with great versatility, this makes UltraPulse® perfect for both everyday procedures and the thick and complex lesions.



#### DeepFX<sup>™</sup> | ActiveFX<sup>™</sup> Fractional Modes

- > Great versatility and precision for all your resurfacing needs
- ➤ CoolScan<sup>TM</sup> technology for enhanced patient comfort

#### **Exceptional Ablation/Coagulation Ratio**

- > Optimal clinical outcomes with minimal excess heating
- Proven efficacy in dozens of clinical studies and peer-reviewed publications

#### Deepest Impact with SCAAR $\mathsf{FX}^{^\mathsf{TM}}$ Mode

- > Up to 4mm in a single pulse
- > Ideal mode for treating deep, thick lesions

#### **Shortest Pulse Duration**

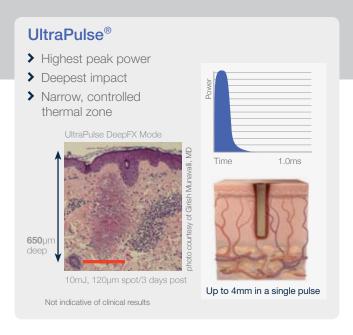
- > Faster than the tissue relaxation time
- > Minimizing thermal damage

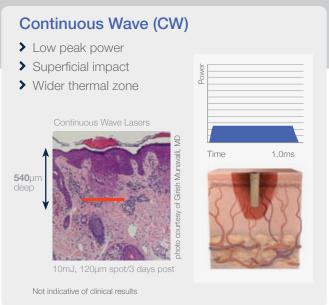
## Highly Advanced Scanners

#### For Maximum Versatility, Speed and Efficacy

UltraPulse <sup>®</sup> Configuration	Treatment Mode	Description	Spot Size and Distribution
DeepFX™	DeepFX™	Deep impact for treating wrinkles, acne scars and other deep cosmetic lesions	
	SCAAR FX™	Deepest impact in a single pulse for treating thick, complex lesions	• 0.12 mm
ActiveFX™	PigmentFX™	Low, sub-ablative fluence for mild treatment of dyschromia	
	ActiveFX <sup>™</sup> / MaxFX <sup>™</sup>	Wide range of settings, including the CO₂ Lite <sup>™</sup> , ActiveFX Gentle <sup>™</sup> , ActiveFX <sup>™</sup> and MaxFX <sup>™</sup> modes, for full and fractional treatmentof texture and pigment inconsistencies	1.3 mm
TotalFX™	All of the above	A full range of treatment possibilities, from mildest to the most aggressive – all in one	0.12 mm and 1.3 mm
Any	PreciseFX™	Collimated 2.0mm handpiece for fast and precise tissue ablation and coagulation with consistent fluence	2.0 mm
Any	IncisionFX™	0.2mm focused handpiece for clean, precise incisions	• 0.2 mm

### **UltraPulse®** State of The Art Technology





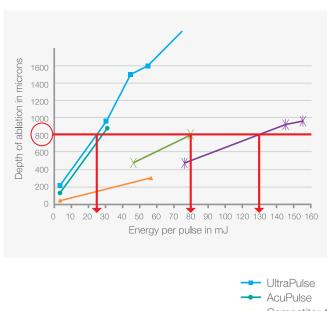
#### Exceptional ablation/coagulation ratio

When ablation depth is equal, more energy means more excess heat in the tissue. UltraPulse® technology enables the deepest penetration with the lowest energy. This reduces patient discomfort, downtime and thermal damage.

UltraPulse® also enables the shortest pulses per energy level further enhancing patient comfort.

#### Warnings and risks

CO<sub>2</sub> lasers are intended solely for use by physicians trained in the use of the Carbon Dioxide laser (10.6 µm) wavelength. Incorrect treatment settings or misuse of the technology can present risk of serious injury to patient and operating personnel. Risks that may be associated with any CO<sub>2</sub> laser procedure may include change of pigmentation, infection, erythema, skin induration or scarring. Read and understand the CO<sub>2</sub> systems and accessories operator manuals for a complete list of intended use, contraindications and risks. The use of Lumenis® CO<sub>2</sub> laser is contraindicated where a patient has taken Accutane (Isotretinoin) within the past 6-12 months, has a history of keloid formation and demonstrate excessive or unusually prolonged erythema.



Competitor 1 Competitor 2 Competitor 3